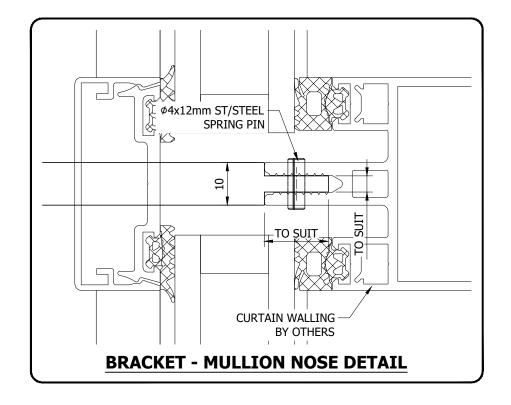
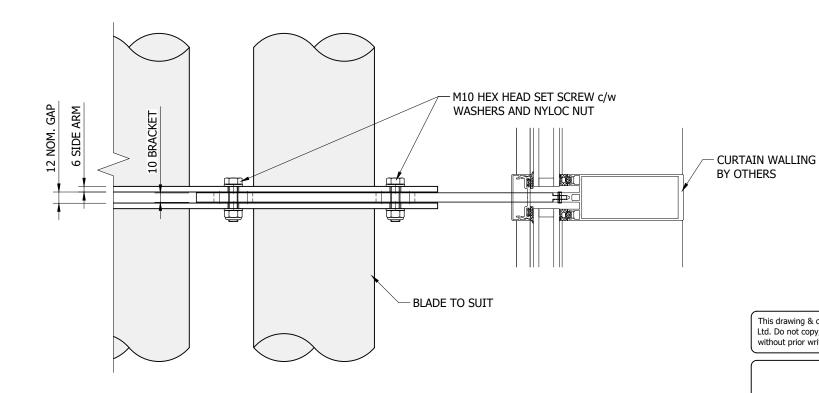
**NOTE:** CW BRACKETS WILL USUALLY BE FREE ISSUED FOR INSTALLATION TO CW CONTRACTOR. ALL  $\phi 4$  HOLES SHOULD BE PRE-DRILLED IN CW MULLIONS. ONLY TOP HOLE WILL BE PRE-DRILLED IN BRACKET, OTHER HOLES IN BRACKET SHOULD BE DRILLED ON SITE THROUGH HOLES IN CW MULLION - THIS WILL ENSURE PERFECT ALIGNMENT.





10mm ALUMINIUM CURTAIN WALLING
BRACKET TO BE MILLED TO FIT MULLION
NOSE AND FIXED WITH #4mm SPRING PINS

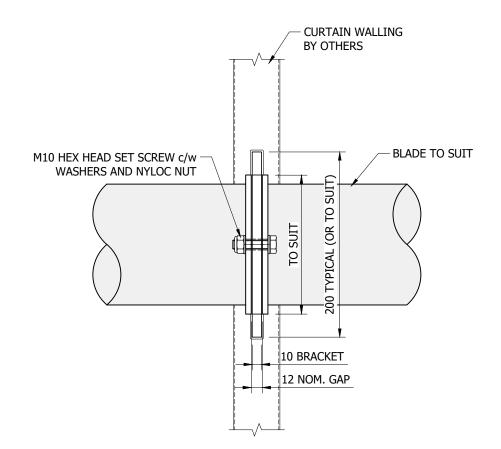
NOM. GAP

BLADE PITCH TO SUIT

BRACKET PROJECTION TO SUIT

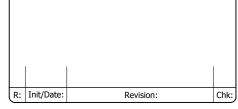
BRACKET LENGTH TO SUIT

FACE OF CURTAIN WALLING
MULLION CAPPING



## STRATA TO CURTAIN WALLING FIXING DETAIL

This drawing & copyright belongs to Maple Sunscreening Ltd. Do not copy, reproduce or supply any information without prior written permission.



## **MAPLE**

Units 11a-11d Bramhall Technology Park, Pepper Rd, Hazel Grove, Stockport, Cheshire, SK7 5SA

Tel: 0161 456 6644 www.maplesunscreening.co.uk

Project Title:		
Client:		
Site Address:		

Drawing Title:			
STRATA			
FIXING DE	ETAIL		
CURTAIN	WALLING		
Drawn:	Checked:	Date:	
EMG	ADJ	2017	
Scale:		Paper Size:	
DO NOT S	CALE	A3 LANDSCAPE	
Status:	TNEODA	ATTON	
	INFORM	IAIIUN	
Job No:	Drawing No:		Rev:

ST-SD-FX-001